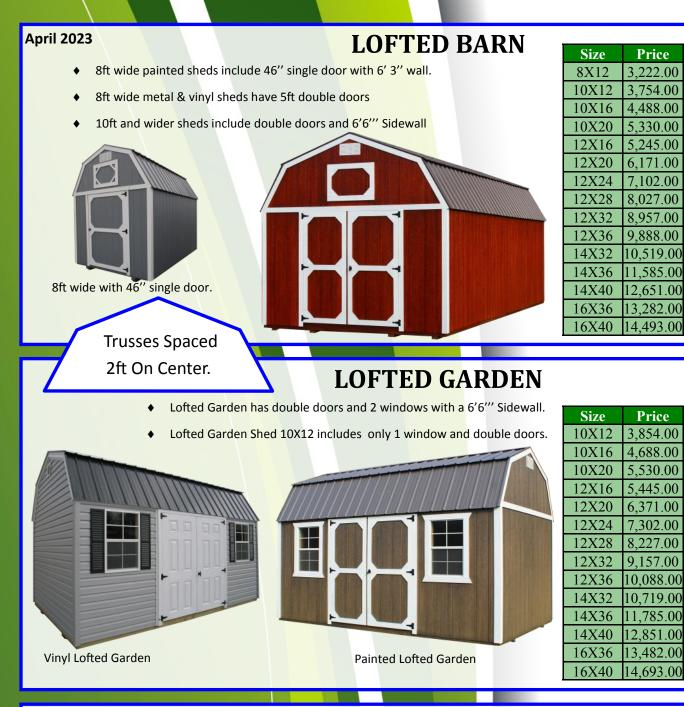


Purchase or Rent To Own No Credit Check!



#### **DELUXE GARDEN**

(2) 2X3 & transom windows, single & double door, & lofts included. 6'6''' Sidewall



Deluxe Garden Shed With Roof Overhang



Deluxe Lofted Garden Shed

Size	Price	36 mo.	60 mo.
10X16	5,173.00	239.49	187.43
10X20	6,015.00	278.47	217.93
12X16	5,930.00	274.54	214.86
12X20	6,856.00	317.41	248.41
12X24	7,787.00	360.51	282.14
12X28	8,712.00	403.33	315.65
12X32	9,642.00	446.39	349.35
12X36	10,573.00	489.49	383.08
14X32	11,204.00	518.70	405.94
14X36	12,270.00	568.06	444.57
14X40	13,336.00	617.41	483.19
16X36	13,967.00	646.62	506.05
16X40	15,178.00	702.69	549.93

36 mo.

149.17

173.80

207.78

246.76

242.82

285.69

328.80

371.62

414.68

457.78

486.99

536.34

585.69

614.91

670.97

36 mo.

178.43

217.04

256.02

252.08

294.95

338.06

380.88

423.94

467.04

496.25

545.6

594.95

624.17

680.23

60 mo.

116.74

136.01

162.61

193.12

190.04

223.59

257.32

290.83

324.53

358.26

381.12

419.75

458.37 481.23

525.11

60 mo.

139.64

169.86

200.36

197.28

230.83

264.57

298.08

331.78

365.51

388.37

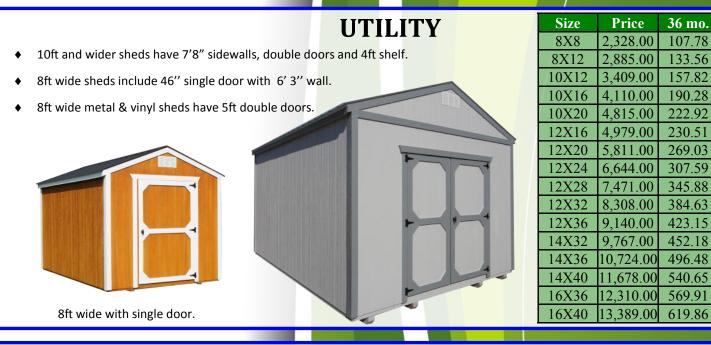
426.99

465.62

488.48

532.36

We Use Premium Materials in Constructing Your Shed!



- **GARDEN SHED**
- 10ft and wider sheds have 7'8" sidewalls, 2X3 window. double doors and 4ft shelf.
- 8ft painted wide sheds include 2X3 window & 46" single door with 6' 3" wall.
- 8ft wide metal & vinyl sheds have 5ft double doors.



8ft wide with single door.



14/13/2	9,707.00	432.10	555.00
14X36	10,724.00	496.48	388.55
14X40	11,678.00	540.65	423.12
16X36	12,310.00	569.91	446.01
16X40	13,389.00	619.86	485.11
Size	Price	36 mo.	60 mo.
8X8	2,428.00	112.41	87.97
8X12	2,985.00	138.19	108.15
10X12	3,509.00	162.45	127.14
10X16	4,210.00	194.91	152.54
10X20	4,915.00	227.55	178.08
12X16	5,079.00	235.14	184.02
12X20	5,911.00	273.66	214.17
12X24	6,744.00	312.22	244.35
12X28	7,571.00	350.51	274.31
12X32	8,408.00	389.26	304.64
12X36	9,240.00	427.78	334.78
14X32	9,867.00	456.81	357.50
14X36	10,824.00	501.11	392.17
14X40	11,778.00	545.28	426.74
16X36	12,410.00	574.54	449.64
16X40	13,489.00	624.49	488.73

60 mo.

84.35

104.53

123.51

148.91

174.46

180.40

210.54

240.72

270.69

301.01

331.16

353.88

107.78

133.56

157.82

345.88

## **COTTAGE SHED**

- 6'6" Wall Height.16ft and longer include 2 windows. 12ft long includes 1 window.
- 8ft wide painted sheds have 46" single door and 6'3" wall height.
- 8ft wide metal & vinyl sheds have 5ft double doors.



Size	Price	36 mo.	60 mo.
8X12	3,086.00	142.87	111.81
10X12	3,605.00	166.90	130.62
10X16	4,404.00	203.89	159.57
10X20	5,101.00	236.16	184.82
12X16	5,273.00	244.12	191.05
12X20	6,106.00	282.69	221.23
12X24	6,933.00	320.97	251.20
12X28	7,766.00	359.54	281.38
12X32	8,598.00	398.06	311.52



April 2023	BARN				
	8ft painted wide barns include a 46" single	wood door.			
	8ft wide metal & vinyl sheds have 5ft doubl	e doors.			
	10ft & 12ft wide barns have double doors.				
		Size	Price	36 mo.	60 mo.
		8X8	2,240.00	103.70	81.16
		8X12	2,705.00	125.23	98.01
		10X12	3,151.00	145.88	114.17
		10X16	3,768.00	174.44	136.52
		12X16	4,460.00	206.48	161.59
		12X20	5,157.00	238.75	186.85
		12X24	5,862.00	271.39	212.39
		12X32	7,336.00	339.63	265.80
Trusses Spaced					
2ft On Center.	<b>GARA</b> GE				
•	Garage has 7'8 <mark>" sidewalls,</mark> 9X7 garage door,	, wood entry	y door, and a	a 2X3 windo	ow.
•	Metal & Vinyl Garages have 30" slab door.	Size	Price	36 mo.	60 mo.
•	2X6 Floor joist spaced 12"o.c.	12X16	5,659.00	261.99	205.04
	Double Floor add \$2 per square foot.	12X20	6,491.00	300.51	235.18
		12X24	7,324.00	339.07	265.36
	Insulated garage door add \$200.00	12X28	8,151.00	377.36	295.33
		12X32	8,988.00	416.11	325.65
		12X36	9,820.00	454.63	355.80
		14X32	10,447.00		378.51
· · · · · · · · · · · · · · · · · · ·			11,404.00		413.19
		14X40	12,358.00		447.75
		16X36	12,990.00	601.39	470.65
Optional Wainso	ot. Add \$150.00	16X40	14,069.00	651.34	509.75



## LOFTED GARAGE

- Garage has 6'6" sidewalls, 9X7 garage door, wood entry door, and a 2X3 window.
- Metal & Vinyl Garages have 30" slab door.
- ◆ 2X6 Floor joist spaced 12"o.c.
- Double Floor add \$2 per square foot.
- ◆ Insulated garage door add \$200.00

Garages floors have 2X6 floor joists 12" on center. For extreme duty applications, a double floor is available for an additional \$2 per square foot.

Size	Price	36 mo.	60 mo.
12X16	5,925.00	274.31	214.67
12X20	6,851.00	317.18	248.22
12X24	7,782.00	360.28	281.96
12X28	8,707.00	403.10	315.47
12X32	9,637.00	446.16	349.17
12X36	10,568.00	489.26	382.90
14X32	11,199.00	518.47	405.76
14X36	12,265.00	567.82	444.38
14X40	13,331.00	617.18	483.01
16X36	13,962.00	646.39	505.87
16X40	15,173.00	702.45	549.75

6 Year Craftsmanship Warranty.



- Includes (4) 2X3 windows and a 9-lite entry door.
- Due to limited space, 10' wide has only 3 windows.



Includes (4) 2X3 windows, 9-lite entry door, and double wood doors.

Includes 5ft swing and octagon loft window

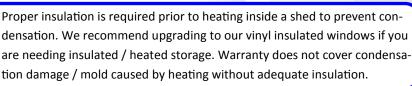
**LOFTED CASITA** 

6'6" Wall Height. 4ft X 12ft Porch

Size	Price	36 mo.	60 mo.
12X16	7,027.00	325.32	254.60
12X20	7,957.00	368.38	288.30
12X24	8,883.00	411.25	321.85
12X28	9,813.00	454.31	355.54
12X32	10,739.00	497.18	389.09
12X36	11,669.00	540.23	422.79
14X32	12,300.00	569.44	445.65
14X36	13,371.00	619.03	484.46
14X40	14,436.00	668.33	523.04
16X36	15,068.00	697.59	545.94
16X40	16,278.00	753.61	589.78



**Brown Composite Deck** 



7'8" Wall Height. Choice of 4ft or 6ft Porch.

Size	Price	36 mo.	60 mo.
10X16	5,353.00	247.82	193.95
10X20	6,055.00	280.32	219.38
12X16	6,438.00	298.06	233.26
12X20	7,265.00	336.34	263.22
12X24	8,102.00	375.09	293.55
12X28	8,934.00	413.61	323.70
12X32	9,761.00	451.90	353.66
12X36	10,594.00	490.46	383.84
14X32	11,225.00	519.68	406.70
14X36	12,183.00	564.03	441.41
14X40	13,142.00	608.43	476.16
16X36	13,773.00	637.64	499.02
16X40	14,853.00	687.64	538.15

Size

10X16

10X20

Price

5,727.00

6,573.00

36 mo.

265.14

304.31

310.19

353.24

396.06

439.35

482.22

525.32

554.49

604.07

653.19

682.64

738.47

60 mo.

207.50

238.15

242.75

276.45

309.96

343.84

377.39

411.12

433.95

472.75

511.20

534.24

577.93

	16X36 14,745.00   Standard Lofted Cabin 16X40 15,951.00	14X4 14X3 14X4 16X3	12X36 14X32	12X32 10,416.0	12X28 9,490.00	12X20 7,630.00 12X24 8,555.00		
--	---	------------------------------	----------------	----------------	----------------	----------------------------------	--	--



Includes (4) 2x3 windows (1) Wood Door & (1) chicken door.

- Nesting boxes are spaced 1 per foot, length of coop.
- Chicken coops must be ventilated properly to prevent condensation.
- Only available in LP SmartSide.
- Studs spaced 24'' on center.

Size	Price	36 mo.	60 mo.
8X8	2,819.00	130.51	102.14
8X12	3,413.00	158.01	123.66
8X16	4,072.00	188.52	147.54

8X16 includes 2 runs with outside dividers & gate doors. Fence divider on porch only No dividers inside enclosure.



# **DOG KENNEL**

Dog kennels include 1 window. 8X8 has 4ft porch with 1 run. 8X12 has 4ft or 8ft porch.(1 run)



Size	Price	36 mo.	60 mo.
8X8	2,819.00	130.51	102.14
8X12	3,413.00	158.01	123.66
8X16	4,072.00	188.52	147.54





## **PLAYHOUSE**

Playhouses include wood entry door, 3windows, and a gable octagon window.

Size	Price	36 mo.	60 mo.
8X12	3,413.00	158.01	123.66
8X16	4,072.00	188.52	147.54
10X12	3,951.00	182.92	143.15
10X16	4,764.00	220.56	172.61

#### **STUDIO SHED**

- Studio Shed includes double doors & transom windows.
- Available in painted and urethane siding.

Size	Price	36 mo.	60 mo.
8X12	3,198.00	148.06	115.87
8X16	3,773.00	174.68	136.70
10X12	3,609.00	167.08	130.76
10X16	4,254.00	196.94	154.13





Single Roof Pavilion

Shown with optional screen

IIIIIIII

**GAZEBO** 

- Paint colors on the back of brochure are colors available for the posts and railing. Painted Railing is standard. Add 8% for Stained Railing.
- Add 25% for screen. Includes screen under floor and screen door.
- Add 8% for shingle roof on Gazebos and Pavilions.

Brown Composite Floor

Gray Composite Floor

	Double Roof Octagon Gazebo					
	Size	Price	36 mo.	60 mo.		
	8X8 (no Swing)	4,995.00	231.25	180.98		
	10X10 (no Swing)	5,462.00	252.87	197.90		
	12X12 (no Swing)	6,077.00	281.34	220.18		
	8X12 (w/Swing)	6,077.00	281.34	220.18		
of the state	10X12(w/Swing)	6,308.00	292.04	228.55		
N. S. A. S.	10X16 w/Swing)	7,769.00	359.68	281.49		
C/ 2008	12X16 (w/Swing)	8,308.00	384.63	301.01		
	12X18 (w/Swing)	9,077.00	420.23	328.88		
	12X20 (w/Swing)	9,538.00	441.57	345.58		
	12X24 (w/Swing)	10,615.00	491.44	384.60		
	12X30 (w/Swing)	13,615.00	630.32	493.30		

Prices include 3 sections of bench.

A - Roof Pavilion 5% Less

- Additional bench section \$50.00.
- Additional 5ft swing \$400.00

OP	TI	ON	S

4' Heavy Duty Ramp	200.00	18" Octagon Window	100.00
6' Heavy Duty Ramp	250.00	2'x3' Window	100.00
8' Heavy Duty Ramp	300.00	3'x3' Window	125.00
6'X7' or 6'X6' Roll-Up Door	795.00	2'x3' Vinyl Insulated Window	200.00
9'X7' or 8'X7'Garage Door	795.00	3'x3' Vinyl Insulated Window	250.00
Insulated Garage Door Add	200.00	3'x4' Vinyl Insulated Window	260.00
Windows in Garage Door Add	350.00	Transom Windows (set)	150.00
Loft Door	100.00	3 Ft. Slab Door	150.00
1" Foam Insulation per sq. Ft	2.50	6 Ft. Double Slab Door	300.00
2' Shelving (per running ft)	8.00	46" Single Wood Door	100.00
4' Shelving (per running ft)	12.00	70" Double Wood Door	200.00
5' Swing	400.00	Solid Fiberglass Entry Door	430.00
12" on center floor joist.	200.00	Fiberglass Entry Door 9-lite	480.00
Double Floor add per sq. ft.	2.00	Custom Color Metal or Paint	100.00
Flower Box	40.00	Custom Color Vinyl Siding	300.00
Shutters (set)	40.00	Composite deck add per sq. ft.	1.00
Cupola	350.00	Metal Wainscot	150.00
Build On Site (Prepaid Only)	1,000.00	Vinyl Siding (stock colors)	10%
			N. Contraction of the second s



- 6 Year warranty on New Sheds.
- Used/Repo sheds do not have warranty.
- 2X6 floor joist & 2X6 loft joist 10ft and wider.
- 2X4 floor joist on 8ft wide sheds.
- Pressure Treated Floor Joist and Foundation Skids.
- 8ft & 10ft wide sheds have 2 skids.
- 12ft, 14ft, & 16ft wide sheds have 4 skids.
- Wall Studs spaced 16" on center on sheds with wood siding and vinyl siding.
- Wall Studs spaced 24" on center on sheds with metal siding and on chicken coops.
- Trusses spaced 24" on center.

#### www.hoosiersheds.com

#### Free Delivery and Setup Within 40 Miles!



**Rent-To-Own** was established as an alternative to mini-warehousing. Our no strings plan allows you to have your own storage facility for your backyard or business, when and where you need it. The low monthly rental rates are comparable to mini warehousing rates per square foot. You are not required to fill out a credit application, nor are you required to keep your building. Rent-to-own prices are based on 36 or 60 months.



Please note colors may vary due to printing process. See dealer for actual color sample. We are not responsible for permits or code restraints. It is the customer's responsibility to obtain the required permits. Prices are subject to change without notice. All printed information is considered accurate, but is not guaranteed. Sheds are measured eave to eave due to DOT restrictions. Hoosier Sheds price list valid for April 2023.